MEDIA & BROKER PRESENTATION

26 August 2008 Annual Results to 30 June 2008



AGENDA

- PGC Performance and Highlights
 - Sam Maling (Chairman)
- Individual Business Performance
 - Brian Jolliffe (Managing Director) and Alan Williams
- Financials
 - Alan Williams (Chief Financial Officer)
- Summary and Outlook
 - Sam Maling
- Questions



PGC PERFORMANCE AND HIGHLIGHTS



ANNUAL HIGHLIGHTS

- Group net profit after tax of \$44.8m
- Dividend increased to 23 cents per share
- Record results from all three businesses
 - Net profit for MARAC of \$27.9m
 - Net profit for Perpetual Trust of \$3.7m
 - Contribution from PGG Wrightson of \$15.8m

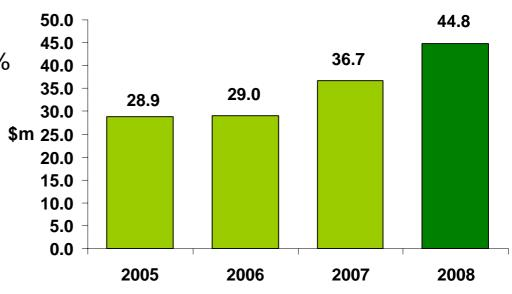


FINANCIAL RESULTS

 Net profit after tax of \$44.8m (\$36.7m), an increase of 22%

There were no abnormal items

Net Profit After Tax (before abnormals)

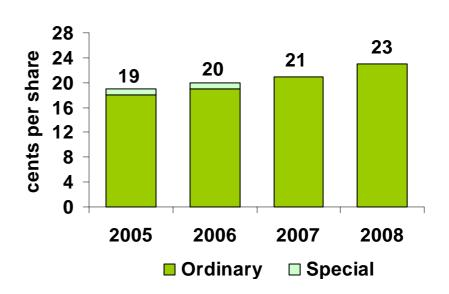




DIVIDEND

- Total dividend of 23 cents
- Interim dividend of 10 cps
 Final dividend of 13 cps
- All fully imputed for tax

Dividend per share (includes special)



INDIVIDUAL BUSINESSES PERFORMANCE Brian Jolliffe



MARAC'S BUSINESS PERFORMANCE







MARAC

(Includes MARAC Finance Limited, MARAC Insurance Limited, MARAC Securities Limited, MARAC Investments Limited and Nissan Finance Limited)

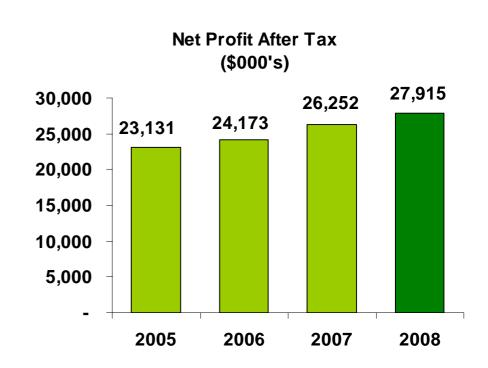
- Net profit after tax up 6.3% from \$26.2m to \$27.9m
- Finance assets up 7.8% to \$1.4bn
- Ascend Finance exceeds expectations
- Credit quality remains sound
- Funding sources strengthened and broadened further





NET PROFIT AFTER TAX

- Up 6.3% to \$27.9m
- Net operating revenue up 16.8%
- Funding costs up but assets repriced upwards also
- Efficiency maintained
- Impaired asset expense increased through provisioning





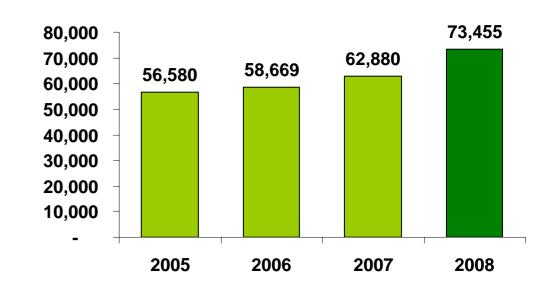


NET OPERATING INCOME

• Up 17% to \$73.5m

Margin improved to 5.3% from 5.0% last year

Net Operating Income (\$000's)



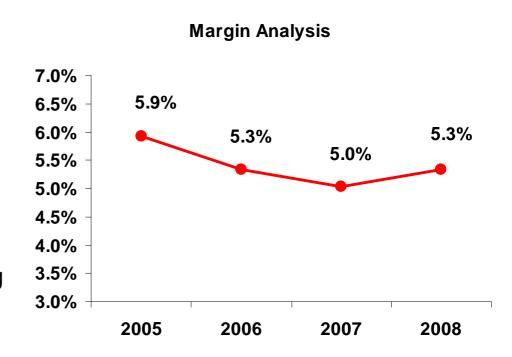




MARGIN ANALYSIS

(Net Operating Income / Ave Finance Assets)

- Margin up slightly to 5.3%
- Driven by:
 - Strategic growth in quality segments at better prices
 - Strong fee based revenue
 - Increased funding costs matched by asset repricing



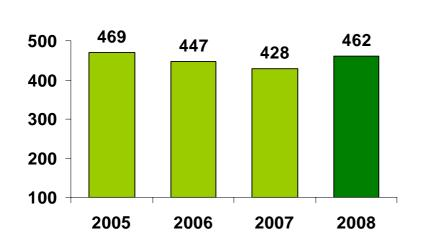




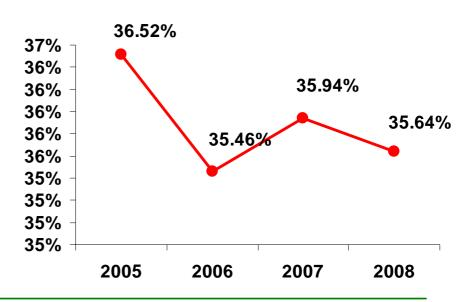
EFFICIENCY

- Efficiency essentially maintained
- Ascend business investment fully absorbed into results

Average Operating Income per Employee (\$000's)



Operating Costs to Operating Income

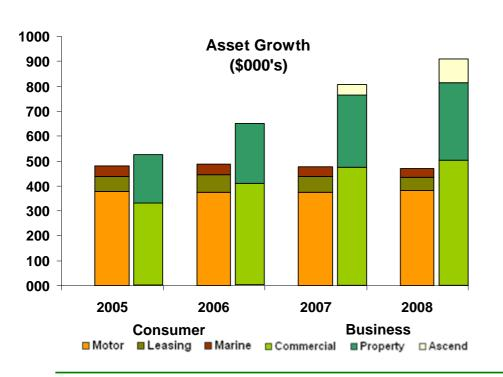


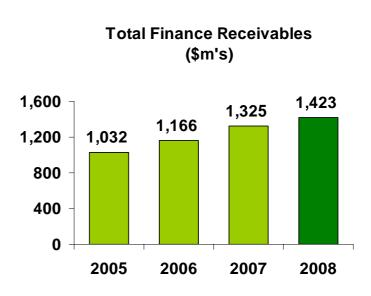




FINANCE RECEIVABLES

- Up 8% to \$1.4bn
- Significant growth in the first half (to \$1.477m), flat in the second half









ASCEND



- First full year of operation
- Exceeded performance targets
- Focused on different markets than traditional MARAC
- Finance receivables above \$100m
- Further expansion expected

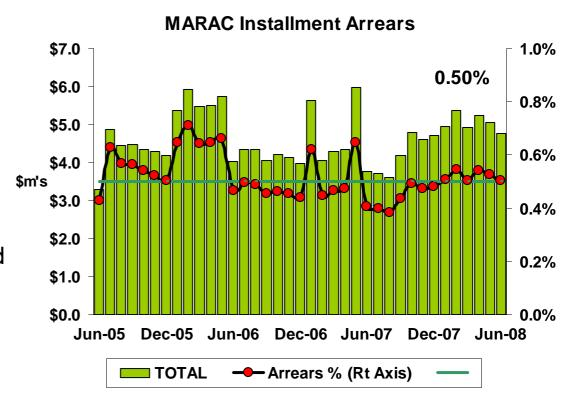




CREDIT ARREARS – ALL DIVISIONS

(Installment Loans)

- Focus on credit quality continues – additional resources added
- All ledgers below 1% arrears
- Some challenges expected next year



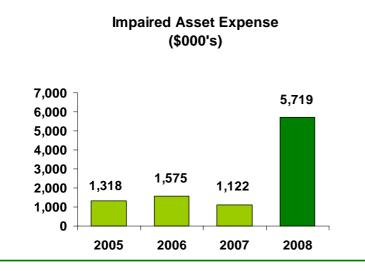


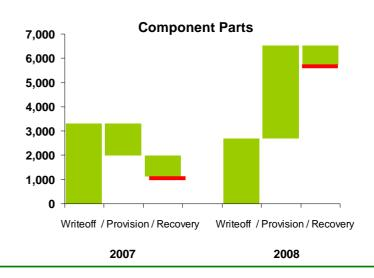


IMPAIRED ASSET EXPENSES

(Bad debts, recoveries, provisions)

- Credit quality focus
- Impaired asset expense at 0.42% of average finance receivables
- Increased provisions a feature of market conditions
- Actual bad debts written off lower than 2007









FUNDING

Alan Williams







FUNDING THE BUSINESS

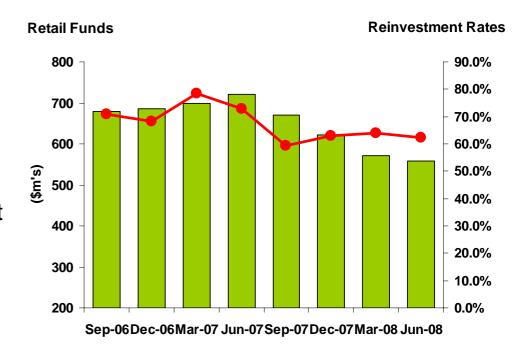
- MARAC continues to receive strong support from investors
- "Investment Grade Rating" from Standard & Poor's affirmed on 31 March 2008
- Significant diversification of funding derisks the MARAC business
- Market begins to recognise the MARAC quality story





RETAIL INVESTMENTS

- Early retraction of retail book planned pre securitisation
- Slide halted in third quarter
- Reinvestment rates remain at lower end of normal range
- New money flows reflect a flight to quality
- Retail debenture funding will remain a key funding vehicle



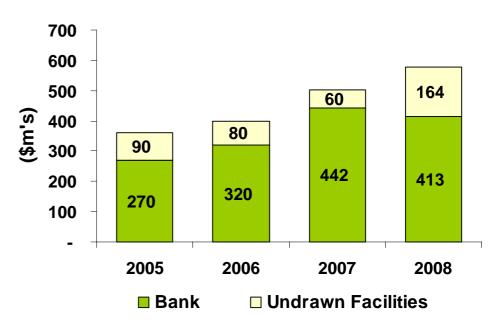




BANK SUPPORT

- Syndication of banks provide:
 - Introduction of a new bank
 - Additional funding
 - Long term certainty of supply
 - Consistent terms and conditions
 - A unified support for MARAC in the market

Wholesale Bank Funding







SECURITISATION

- Securitisation of \$300m completed 17 August 2007
- Developed in association with Westpac Institutional Bank
- Established to enable additional funding diversification
- Cross section of assets included
- Term out into Medium Term Note programme to provide long term certainty planned





FUNDING ACTIVITY

New funding sources:

Securitisation August 2007

Syndication of banks
 March 2008

Retail Bond
 July 2008

Medium Term Note
 September 2008

Gained confidence of our investors – Retail, Institutional, Banks

Active treasury management of interest rate and asset & liability exposure

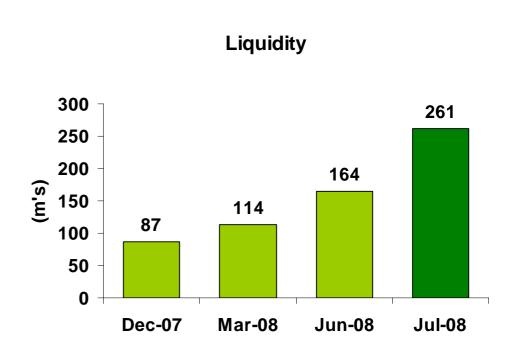
Strong liquidity a key focus, providing protection from market changes





LIQUIDITY

- Cash and undrawn committed bank lines of \$164m as at 30 June 2008
- Treasury processes match the timing of assets and liabilities
- Majority of loans on principal and interest basis provides
 - Monthly cash inflow of circa \$70m
 - Excellent ability to manage liquidity





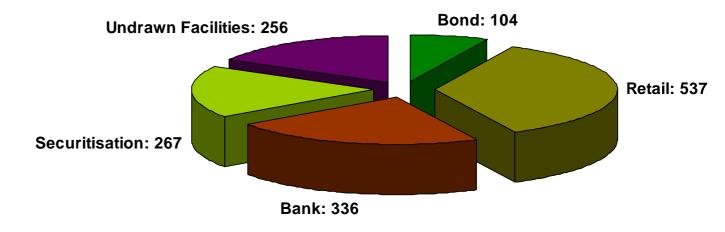


FUNDING SUMMARY

(Post retail bond July 08)

- Diversified funding base
- Sound liquidity

Funding Sources (\$m, July 2008)







MARAC SUMMARY

Brian Jolliffe







BUSINESS DIVISION SUMMARY

(Includes Commercial, Plant & Equipment, Property Finance and Ascend Finance Division)

- Asset growth of 12% to \$957m achieved, all in the first six months
- Asset repricing was a key achievement

Strategy and Outlook

- Existing customer focus
- Modest growth only expected in the current year, on the back of expected business tightening and further depreciation of the NZD





CONSUMER DIVISION SUMMARY

(Includes Motor Vehicle, Leasing, Marine & Leisure and Insurance)

- Assets reasonably flat overall, with Lease and Marine & Leisure down and Motor Vehicle slightly up
- Significant slowdown in business opportunities evident in past quarter

Strategy

- Pricing for risk and overall margin enhancement
- New technology to improve efficiency and cross sell





MARAC BUSINESS SUMMARY

- Industry issues have continued in the market throughout the year
- MARAC has not been significantly affected and has responded:
 - Further diversified funding securitisation, bank facilities, retail bond
 - Increased liquidity levels further
 - Increased focus and resource to maintain high credit standards





MARAC OUTLOOK

- Asset growth is unlikely until the second half of the year and then only modest
- Credit quality focus will continue throughout the business
- Margin pressure will remain
- Additional funding diversification and higher historical liquidity levels will be maintained

Overall Outlook – Little growth in the first half and profits are expected to be constrained in current economic climate



PERPETUAL TRUST



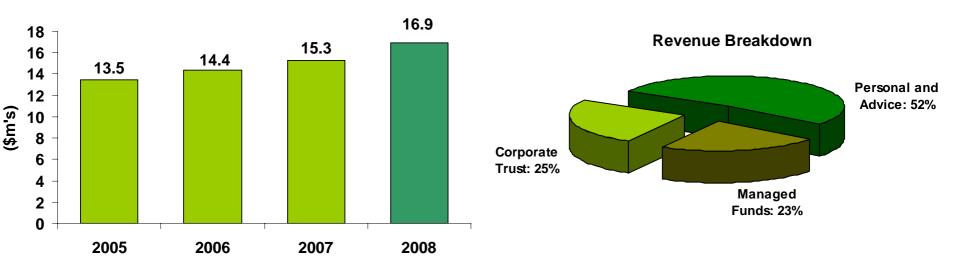




PERPETUAL

- Net operating profit of \$3.7m, up 26% on last year
- Revenue growth of 10% to \$16.9m
- Revenue growth across most divisions

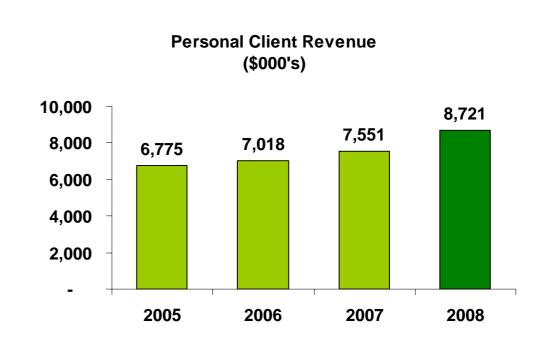
Total Revenue





PERSONAL WEALTH MANAGEMENT AND ADVICE

- Revenue growth up 15% to \$8.7m
- Personal funds under advice 11% growth to \$980m
- New trusts up 13%, new wills up 16% and will revisions steady
- Focus remains on service excellence and referral relationships

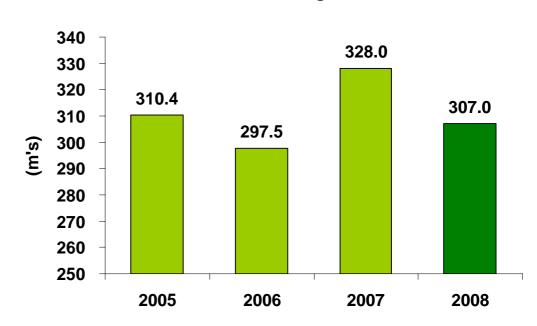




MANAGED FUNDS

- Funds under management decreased 6% to \$307m
- Growth in Pegasus Investment, NZ/Australia Share and Aria Funds, offset by a decline in the Mortgage Fund
- Moorhouse Property Fund single asset sold and relaunched as diversified Pegasus Property Income Fund

Funds Under Management

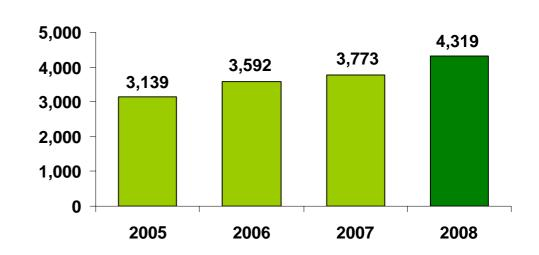




CORPORATE TRUST

- Revenue up 15% over last year
- Funds under supervision over \$19bn
- Strong growth in new business from managed funds (particularly offshore domiciled investment banks) and retirement village sector

Corporate Trust Revenue (\$000's)





PERPETUAL BUSINESS SUMMARY

Current Business Position

- Strong and growing client base
- Steady revenue growth
- Focus on quality service and building strong referral relationships

Outlook

- Financial markets and local economy are unlikely to assist growth
- Expectation is for a performance in line with last year



PGG WRIGHTSON







PGG WRIGHTSON

PGG Wrightson announced their annual results on 19th August 2008

- Company achieved an audited net profit after tax of \$73.2m up 80%
- NOPAT* was \$39.2, up 35%
- Contributed \$15.8m to the PGC result, compared to \$9.0m last year
- Strong improvement across all divisions
- Strategic investment and growth
- All achieved against a background of mixed operating conditions
- * NOPAT excludes performance fee, share appreciation, capital gains and one offs



FINANCIALS Alan Williams



PGC RESULT SUMMARY

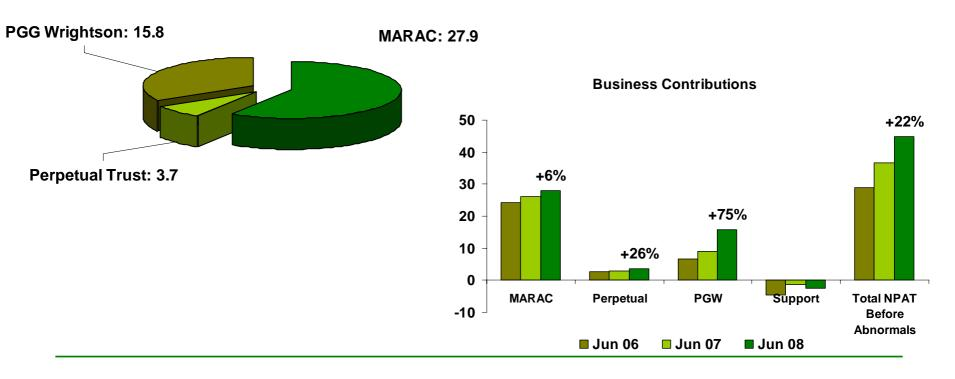
| Net Proft After Taxation | 2008 \$000 | 2007 \$000 | 2006 \$000 |
|--------------------------|---------------|---------------|---------------|
| MARAC | 27.9 | 26.2 | 24.2 |
| Perpetual Trust | 3.7 | 2.9 | 2.6 |
| PGG Wrightson | 15.8 | 9.0 | 6.7 |
| Other Operations | -2.6 | -1.4 | -4.5 |
| NPAT before Abnormals | 44.8 | 36.7 | 29.0 |
| Abnormal Gain | 0.0 | 0.0 | 37.3 |
| Net Proft After Taxation | 44.8 | 36.7 | 66.3 |



NET CONTRIBUTION

(excluding abnormal items)

Net Contribution to PGC



PGC RESULT SUMMARY

| Consolidated Balance Sheet | 2008 \$000 | 2007 \$000 | 2006 \$000 |
|-----------------------------------|-----------------|-----------------|-----------------|
| Current Assets Non Current Assets | 1419.6 152.5 | 1317.4 132.9 | 1169.6 116.9 |
| Total assets | 1572.1 | 1450.3 | 1286.5 |
| Total liabilities | 1311.2 | 1211.2 | 1065.9 |
| Total equity | 261.0 | 239.0 | 220.6 |



PGC PARENT

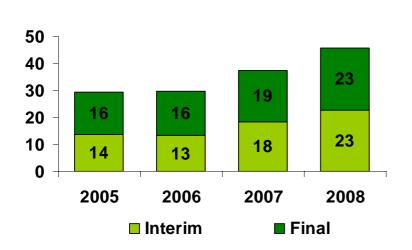
| Parent Balance Sheet | 2008 \$000 | 2007 \$000 | 2006 \$000 |
|----------------------|---------------|---------------|---------------|
| Investment in Subs | 110.0 | 110.0 | 110.0 |
| Investment in PGW | 86.6 | 86.6 | 89.7 |
| Building & Other | 3.7 | 4.0 | 3.8 |
| Total assets | 200.3 | 200.6 | 203.5 |
| Bank Debt | 23.0 | 17.5 | 17.5 |
| Other Debt | 1.7 | 2.0 | 2.0 |
| Total liabilities | 24.7 | 19.5 | 19.5 |
| Total equity | 175.6 | 181.1 | 184.0 |



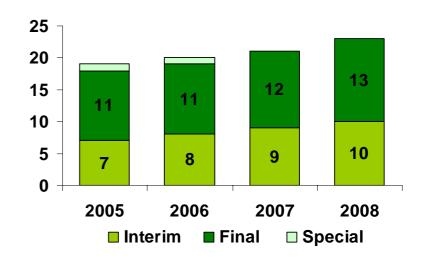
INVESTMENT TRACK RECORD

- Earnings per share
- Dividend per share

Earnings per Share



Dividend per share (includes special)





SUMMARY AND OUTLOOK Sam Maling



NEW PGC DIRECTOR

George Kerr appointed at this morning's Board Meeting

- Broad financial services expertise
- Family association
- Major shareholder



SUMMARY AND OUTLOOK

MARAC

- Global credit and local economic issues will impact growth opportunities
- Credit and funding will again be the key business priorities
- Focus will remain on existing customers

Perpetual

- Quality service and broader referral relationships expected
- Modest growth expected

PGG Wrightson

- Broad improvement expected across the business
- Market guidance above expectations has been given (\$50-55m)

OVERALL OUTLOOK – a performance in line with last year



MEDIA & BROKER PRESENTATION

26 August 2008 Annual Results to 30 June 2008

